
cokin


CREATIVE FILTER SYSTEM























1a.,b.,&c. Variations on a sunset scene (1b), created with the Cokin Multi-Parallel 209 filter (1a), and the Diffractor Galaxy 042 (1c).

2. The Cokin Pastel 2 filter 087 lends a pleasant soft look to this portrait.

3. A double exposure with the Cokin Double Mask 345 places a pretty lady in a pretty environment.

4. Two Diffractor Cosmos 040 filters at right angles add color to freeway traffic.

5. The Graduated Gray filter 120 gives the sky a rich hue.








BY JACK AND SUE DRAFAHL

PHOTO BY BILL HI





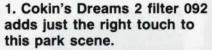






PHOTOS BY AMY STONE





2a.&b. Three big buildings (2b) receive a touch of magic from the Rainbow 2 filter 196 (2a). 3. Placing both the Fog 1 (150) filter and the Diffuser 1 (083) filter over the lens softens the image and reduces

contrast. 4a.&b. How do you turn a shoreline into an island? Here, by using Cokin's Double Exposure mask 346 to copy the left half of the original slide (4b), then reversing the slide in the copier and the mask on the lens to copy it again (4a).

5. Cokin's Diffuser 1 083 filter softens the image without reducing contrast, for a pleasant glowing effect.





